



MCNARY SPILLWAY

- Operational in 1954
- 22 Spillbays with double leaf vertical lift gates
- 2 Cranes (#6, #7) only initially, 200 ton (400,000 lbs) capacity. Routinely operated gates in split leaf





MCNARY CRANES 6 & 7

- Overloaded by estimated 20% according to BDI tests in 2003/05- not counting for lifting beam or frictional losses. – Violation of American Society of Mechanical Engineers (ASME) and Engineer Manual (EM) 385.
- Gantry crane frames do not comply with current American Institute of Steel Construction (AISC) codes
 Under breakdown torque simulations, the downstream legs fail.
- The electrical system is outdated. Asbestos. DC hoist controls at risk of failure. Obsolete component replacement is becoming more challenging.
- Frequently down for weeks or months at a time most recently a gantry drive gearbox failure required bearings that are no longer readily available.
- Recently had a main hoist gearbox replacement to address severe vibration issues, with mixed results.
- January 2023, Cranes 6 & 7 were limited to two engineered lifts (250 tons) per year.
 - Lifts that do not overload crane capacity are not limited





MCNARY HOISTS

- 1976, 16 Ederer hoists added, 175 tons (350,000 lbs) capacity Flow deflectors added
 - Spillway predominately operated as full gates
- 2002/2003, Four Transco hoists added.
 350,000 lbs capacity
- 2002, Failure of hoist gearbox coupler



- 2003-2005, Testing indicated all hoists were overloaded, 13 were > 125% overloaded Up to 480,000 lbs of load. Did not include sheave friction.
- 2004-2009, Rehab of some gates wheel bearings, guide slots, guide shoes, replaced seals Minor improvement only
- 2007, Hoist replacement project initiated
- 2020, Work restriction while hoists were under load implemented to reduce risk to health and human safety
- 2021, Load cell data collected on four hoists for prototype hoist project showed overload condition
- 2022, Hoist #6 failed, gears showed severe pitting due to material fatigue from high contact stresses, replaced with hoist from bay #16. Bay #16 RTS after about three month outage. Hoist #15 OOS for one week for repairs Hoist #20 taken OOS for repairs

Hoist #21 gearbox coupler failed and brakes failed during closure causing gate to fall on sill

• October 2023, Hoist operations were limited to either no (13) or two (7) overload lifts per year





Pitted north drum gear

Unworn gear





Pitting on south pinion gear



Unworn pinion gear



MCNARY SPILL GATES

- 2022, Testing of lifting eyes showed deterioration and overload of design capacity Gate girders; several were close to failure for normal operations, and many did not meet criteria for emergency operation
- 2023, Spillbay #16 closed to repair cracks in dogs and dog mounting points Bays #1, #3, #21 taken OOS to repairs dogs. Other bays to follow over the next year
- Result of structural analysis is that all 22 (+2 spares) spill gates should be replaced







MCNARY SPILLWAY UPGRADE STATUS SCOPE OF SPILLWAY UPGRADES

Spillway Gate Dogging Mechanism Repairs (NREX):

• Repair and restore dogging mechanisms to allow safe dogging of gates.

Replace Spillway Cranes 6 & 7 (BPA Joint Capital):

- Replace spillway gantry cranes with uprated (350 ton) cranes (**PRIORITY**)
- Replace spillway gate lifting beams with uprated lifting beams

Gate Hoist Replacements (BPA Joint Capital):

Replace all 20 gate hoists (**PRIORITY**). Add 2 new gate hoists so each spill bay has a hoist. 350 ton capacity


Spillway Gate Replacement (BPA Joint Capital):

• Based on 2023 structural analysis, we must replace all spillway gates with uprated capacity for sheave friction and hydraulic down-pull forces.

Spillway Gate Repair Pit Upgrade (BPA Joint Capital):

- Remove lead and asbestos.
- Add explosion-proof lighting, ventilation, doorways, electrical, pedestal upgrades, deck slab repairs and handrail upgrades, and fire protection.







MCNARY SPILLWAY UPGRADE STATUS SCOPE OF SPILLWAY UPGRADES

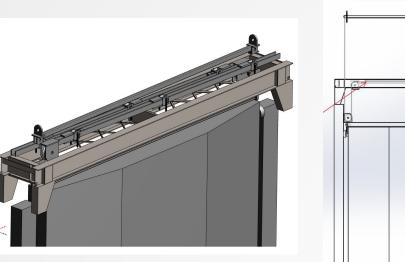
Spillway Deck Safety Handrail (NREX):

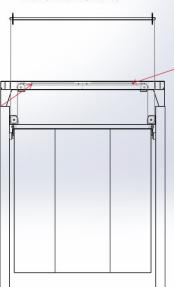
- Procure 22 new sets of handrail for the upstream spillway gate slots
- Move 13 spillway gates and spillway gate hoists to upstream slots
- Operate spillway in upstream, split-leaf configuration for spill and fish passage requirements (**PRIORITY**)

Spillway Lifting Auxiliary Beams (SLABs) (BPA Joint Capital):

- Purchase new SLABs to allow use of spillway cranes without overloading (PRIORITY)
- Reduces spillway gate load from the spillway cranes and allows spillway crane operation within acceptable load limits







STEP 3 - RAISE GATE 10'



MCNARY SPILLWAY CRANE MILESTONES

Kick off Phase 1 Approval Ready to Advertise Award Onsite Construction August 2023 April 2024 September 2024 March 2025 Summer 2027





SPILLWAY GATE HOIST REPLACEMENTS MILESTONES

Kick off	Dec 2014
Phase 1 Approval	Nov 2019
Phase 2a Approval	Jul 2022
Contract Award	Apr 2024
Onsite Construction	Apr 2025
Phase 2b Approval	Jun 2024
Contract Award	Nov 2024
Onsite Construction	Sep 2025 – 2032 (~Three per year)

Phase 2a = Prototype Spillway Gate Hoist (1 hoist) Phase 2b = Remaining Spillway Gate Hoists (21 hoists)

McNary Spillway Hoist Phase 1:

- prepare plans and specifications based on recommended alternatives, including a "prototype" rehabilitation of one gate and uprate of one hoist
- prepare contract documents to BCOES level
- prepare total project cost estimate
- advertise contract and pre-award acquisition actions

Operational requirements for the new spillway gate hoist:

Gate hoist
400 tons (800,000 lbs)
1 ft/min
40 HP max
20 ft(Gate Opening)
1 ft
480 V

New hoist motor capable of 200 percent overload torque for one minute from zero speed to base speed.

Include a new gate lifting beam rated to match 400 ton capacity.

Use commercially available off-the-shelf components as much as is feasible



McNary Spillway Hoist Phase 1 (continued):

Equipment such as motors, reducers, gearboxes, etc. shall allow for easy extraction and installation.

Use Environmentally Acceptable Lubricant (EAL) for components not permanently sealed.

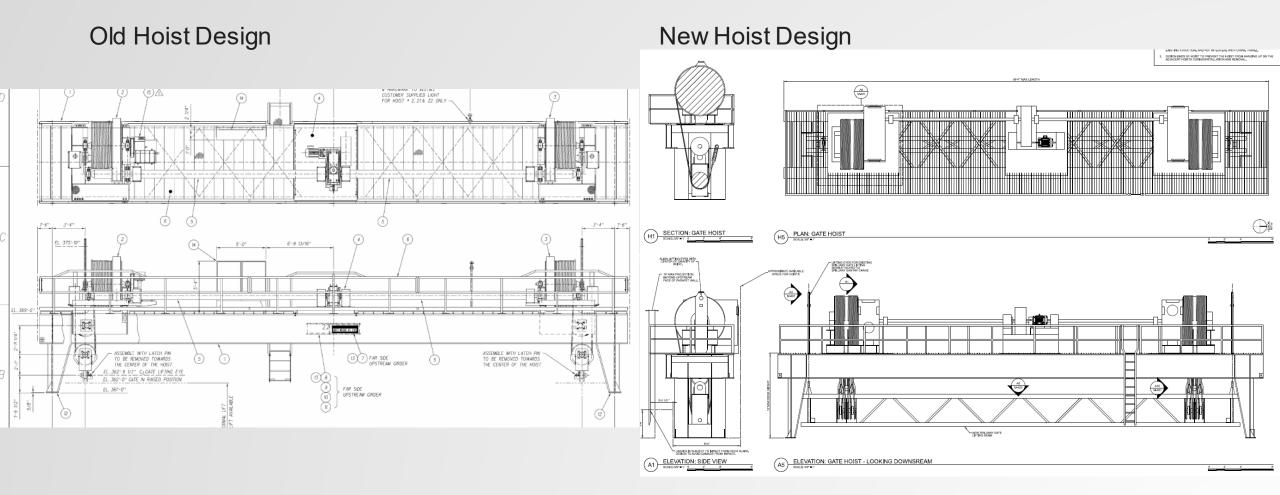
Include a load-limit visual/audible system for when the load-limit has been exceeded. The load-limit system shall include load-sensing electronics and an alarm light. The alarm setpoint shall be adjustable.

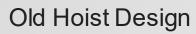
Include load cells to provide continual load measurement signals with an emergency stop pushbutton.

One of each item, rating and type of equipment furnished as selected by the Contracting Officer, shall be given a complete test witnessed by the Contracting Officer. No equipment shall be shipped until it has been approved for shipment by the Contracting Officer.

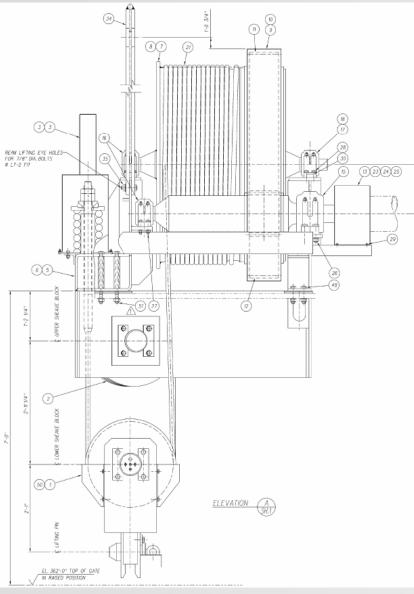
Each hoist shall be given a complete functional test after installation with the gate attached.

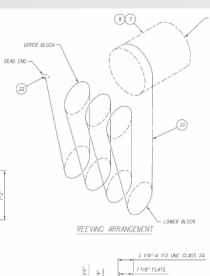


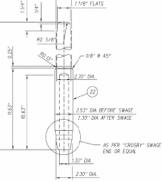




H

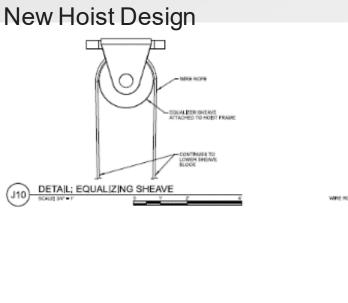


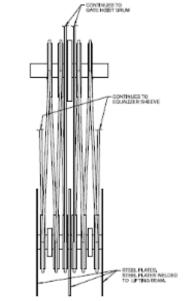




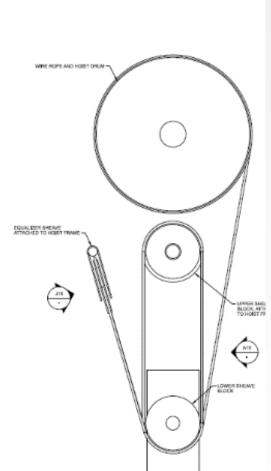












DETAIL: SHEAVE ASSEMBLY

REF A16

15

28 March 2024

- McNary Spillway Working Schedule
 - MCN Replace Spillway Cranes 6 & 7
 - Phase 1a approved. FY23-24 Funding in place.
 - Design FY24-25? (pending appropriated \$\$s)
 - Award 1 crane (pending appropriated \$\$s):
 - Start fabrication crane 1 in FY26
 - Award 2nd crane (pending appropriated \$\$s):
 - MCN Spillway Major Rehab Evaluation Report (MRER)
 - Creating new project for FY24-25 budget request
 - MCN Spillway Hoist Replacements
 - First hoist in final design Solicitation closed
 - Award prototype early FY24. Install FY24-Early FY25
 - Award follow-on contract for remaining hoists FY26: three per year?
 - Safety handrails Phase 2 Approved. Fully funded. Construction FY24
 - SLABS Phase 2 Approved. Fully Funded. In design. Award Contract Aug'24. Construction FY24-FY25
 - o MCN Spillway Gate Replacements
 - Phase 1a approval pending 2024 Capital Work Group Meeting
 - Phase 1 design in FY24-25
 - Award:
 - New spillway gates delivered FY26?: Three per year?
 - MCN Spillway Gate Dogging Mechanism Repair underway with FY23 NREX funds.
 - Funded. Repairs to occur in FY25 and complete in FY26
 - MCN Spillway Gate Repair PIT Upgrade
 - Phase 1a has been approved, but no appropriated match
 - Lower priority since gates are to be replaced
 - Repair pit will likely be used for storage when new spillway gates start to be delivered.
 - Modeling Latest estimate, \$2.3 M to create new model
 - Space has been cleared and footprint is laid out.
 - Lighting, pumps and contracts for materials are being developed
 - Estimated October 2024 for model completion.





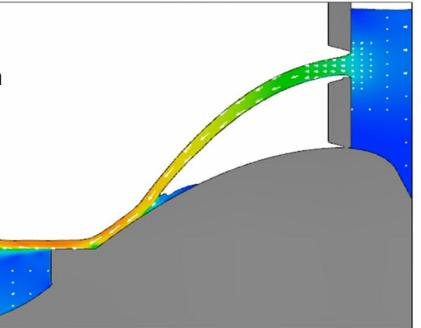
MODIFIED SPILL OPERATIONS


Retain two TSW's in normal location

Move 13 gates and hoists to upstream slot and use in split leaf configuration

- Construct new control cables
- Procure materials for handrails with Small Cap Contract awarded.
 - Assemble handrails in-house
- 13 gates are in upstream slots
- 11 hoists moved to upstream slots. Cranes to be used for two gates
- Retain 7 gates in downstream slot closed in full gate configuration
- Needed to maintain Standard Project Flood (SPF) capacity
- Incorporate use of SLAB's when available
- Modeling estimate 125% TDG spill level with split-leaf spill, ~200 kcfs (vs. 260-270 in 2023)
- 24MCN02 MFR with adaptively managed operations once risk for spring floods are better understood.
- Spill Tables and FPP change form developed.

Any changes???





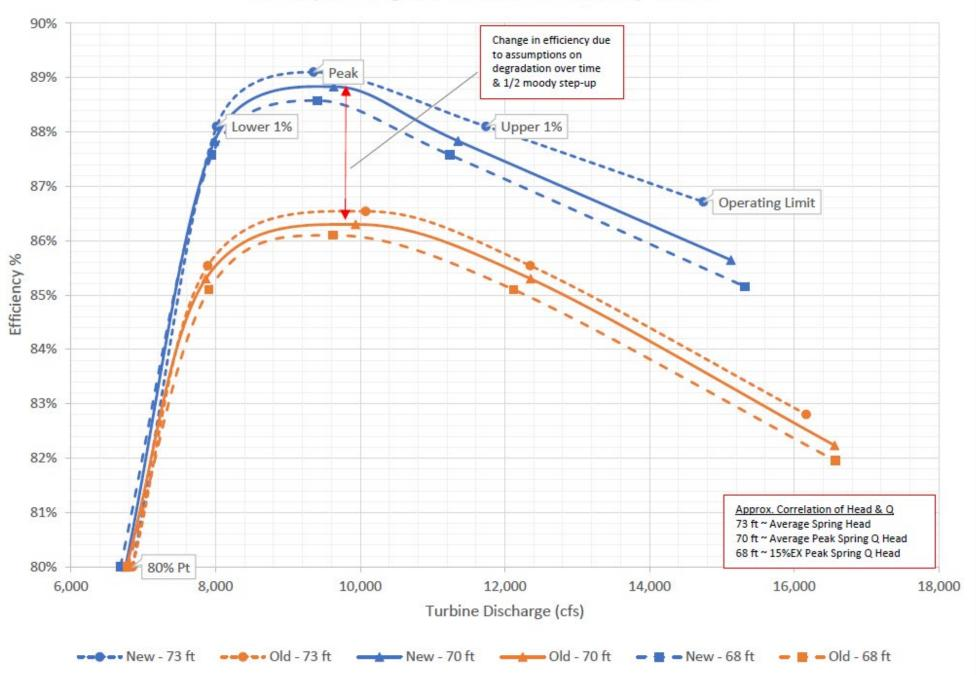
TSW



- 1. If lower flows are expected, spill gates 1 and 2 will remain in the downstream slot and opened to 4 stops (~7 kcfs spill) each and left in that position for the duration of the spill season based on the following hydrologic criteria:
 - a. The Dalles April-August ESP-10 water supply forecast volume from the NWRFC is less than 90 MAF **on 5 April**, and
 - b. The STP forecast shows McNary inflows remaining below 350 kcfs through the spring freshet, and
 - c. Internal Corps system Flood Risk Management (FRM) analyses conducted weekly indicate a high probability of McNary inflows remaining below 350 kcfs through the spring freshet.



McNary Existing and Draft New Efficiency Curves





Changes in the spill gate and hoist configuration and spill operations creates uncertainty for fish passage at McNary.

Potential Fish Impacts Include:

- Altered forebay attraction (SPE and FGE) and tailrace egress conditions, which may cause;
 - Longer juvenile travel times in the forebay and tailrace
 - Reduced juvenile reach survival
- Passage through split-leaf gate openings may cause physical injury
- Estimated lower gas cap spill levels would produce increased PITPH
- Poor tailrace flow conditions (eddy formation) may cause adult fish passage delays



MODIFIED SPILLWAY OPERATION EVALUATIONS

SRWG has meet several times to discuss evaluation plans

Research Summary

FY24 DIRECT INJURY STUDY OBJECTIVES:

- 1. Estimate direct injury and survival of yearling Chinook salmon passing through a McNary Spillbay after being set in the upstream slot in split-leaf operation by direct releases of fish equipped with balloon tags at two different elevations. (Sample sizes sufficient to estimate with a precision of ±5% @ 95% Confidence Interval [CI]).
- 2. Estimate direct injury and survival of yearling Chinook salmon passing through McNary Dam TSW by direct releases of fish equipped with balloon tags at two different elevations. (Sample sizes sufficient to estimate with a precision of ±5% @ 95% CI).

FY24 ACTIVE TAG STUDY OBJECTIVES:

- 1. Estimate spillway survival of out-migrating juvenile salmonids passing through McNary Dam with split-leaf spillway operations from dam face detections to outside of project influence downstream.
- 2. Estimate survival of out-migrating juvenile salmonids passing through all passage routes at McNary Dam with split-leaf spillway operations.
 - a. Estimate tailrace egress time for juvenile salmonids downstream of McNary Dam.
 - b. Estimate spillway passage efficiency (SPE) for split-leaf spillway operations at McNary Dam.
 - c. Estimate for ebays urvival and forebay residence time for split-leaf spillway operations at McNary Dam.

Evaluations are intended to be early spring. Before April spill season if possible.

Contractors have installed research equipment Fish arrive today. We hope to make test release. Estimated duration for all releases is over the next 8 days.











